

Center for Democracy in Deaf America



Debate Bowl for Deaf and Hard of Hearing Students

Rules and Guidelines 2022-2023

TABLE OF CONTENTS

Section	Page	
1. Introduction	3	
2. Objectives	3	
3. Eligibility	3	
4. Debate Bowl Schedule	4	
5. Registration of Individuals	4	
6. Competition Format	4	
7. Coaches	7	
8. Players Attire and Background	7	
9. Accessibility Accommodations/Interpreters	7	
10. Rules During Competition	8	
11. Debate Bowl Events and Questions	9	
12. Competition Standings	9	
13. Sportsmanship and Conduct	9	
14. Communication Devices	9	
15. Awards	9	
16. Infractions and Consequences	10	
Appendix A	11	
Appendix B	13	

1. INTRODUCTION

The Youth Debate Bowl is an annual hybrid competition sponsored by Gallaudet University through its Youth Programs office and the Center for Democracy for Deaf America (CDDA). The number of events in this competition will ultimately depend on how many students participate in the qualifyings. This *Rules and Guidelines* booklet governs the Youth Debate Bowl for Deaf and Hard of Hearing Students (hereafter Youth Debate Bowl). This is the third year of the Youth Debate Bowl competition.

This *Rules and Guidelines* booklet governs the newly formed Debate Bowl for Deaf and Hard of Hearing Students (hereafter Debate Bowl).

2. OBJECTIVES

The purpose of the Debate Bowl is to foster critical thinking and public speaking skills; healthy democratic skills and habits; promote a spirit of academic competition and good sportsmanship; and encourage social opportunities and collegiality among students.

3. ELIGIBILITY

3A. GENERAL ELIGIBILITY

The Debate Bowl is open to all deaf and hard of hearing students in both middle school and high school. Individuals may come from residential schools, day schools, mainstream programs, homeschooling programs, or any other type of educational program.

3B. INDIVIDUAL ELIGIBILITY

All Debate Bowl participants must be deaf or hard of hearing. The Youth Programs office and CDDA reserves the right to request verification from a school official or an audiologist of a participant's hearing status.

High school participants must take all their courses at the ninth grade level or above. Middle school participants must take all their courses at the sixth, seventh, or eighth grade levels.

High school participants may take college courses, but these courses must not constitute more than 50 percent of the student's total course load. Students taking more than 50 percent of their courses in college or in high school-based concurrent enrollment programs are not eligible for the Debate Bowl competition. Middle school participants may take high school courses, but these courses must not constitute more than 50 percent of the student's total course load.

A student's eligibility for the Debate Bowl is limited to a total of four years in high school

and three years in middle school. If a student attends high school for five years, that student may participate in the Debate Bowl for only four of the five years. Years of participation need not be consecutive. If a student attends middle school for four years, that student may participate in the Debate Bowl for only three of the four years. Again, years of participation need not be consecutive.

4. DEBATE BOWL SCHEDULE

For the Spring 2023 Debate Bowl, the schedule of the events are as follows:

We will hold a Youth Debate Bowl orientation session on Wednesday, October 19th at 7pm EST Attendance is not mandatory but strongly encouraged for those who are interested in participating. Sign up here if you are interested in attending the orientation session: https://forms.gle/6JBLJQ8Xedi4cAJMA

We will accept *qualifying submissions via* https://apply.gallaudet.edu/register/DebateBowl no later than midnight EST on Friday, November 18th, 2022.

The Youth Debate Bowl *semifinals* will be held <u>Friday</u>, <u>January 27th</u>, <u>2023</u>. Students will be notified by December 12th if they have advanced and those who qualify for this stage will be invited to participate in an additional orientation session in January.

The Youth Debate Bowl *finals* for middle and high school students will be held between March 9th and 10th, 2023, in person at Gallaudet University.

5. REGISTRATION OF INDIVIDUALS

Every fall, the Youth Programs office will provide information about registration to schools, programs, and individuals. Registration takes place online through the Youth Programs website. We are accepting an **unlimited** number of participants for the qualifying portion of the Debate Bowl. There is no registration fee for the Debate Bowl.

The Youth Programs and CDDA offices will send each registered individual an email message acknowledging registration. All follow-up communication will be done via email

6. COMPETITION FORMAT

The **qualifying** stage will consist of a 3 to 5-minute video of the student doing a persuasive speech on these following questions:

For middle school students: Live animal exhibits should be banned.

For high school students: School shutdowns in response to the COVID-19 pandemic were justified.

The **qualifying stage** will consist of all participating students submitting their 3 to 5 minute videos. Judges will select the top 4 students from both high school and middle school age groups based on the rubric on pages 5 and 6.

The **semifinals** stage will consist of the top 4 players in the high school group and the top 4 players in the middle school group. The **Finals** stage, held in person at Gallaudet University, will consist of a head to head matchup between the final two high school debaters and the final two middle school debaters. We will show this event live on Facebook.



Making a Decision in the Great Communicator Debate

The Great Communicator Debate is an individual event that advocates or rejects a position posed by the resolution. <u>A central tenet of the debate is that the clash of ideas must be communicated in a manner persuasive to the non-specialist or "citizen judge." i.e. a member of the American Jury.</u>

200		100000000000000000000000000000000000000	
A Great	t Communicate	r Debate	should:

Display solid logic, reasoning, and analysis
Utilize evidence but not be driven by it

☐ Present a clash of ideas

□ Counter the arguments of the opponents (rebuttal)

□ Communicate ideas with clarity, organization, eloquence and civility

In making a decision, a judge should be as objective as possible. <u>Judges should adjudicate the round as it is debated</u> not as they personally feel. Judges should not disclose their preferences.

1. Procedure and Order/Time Limits of Speeches:

- a. The Affirmative will always speak first. During the Crossfire, the Affirmative will ask the first question.
- b. Each side receives 2 minutes of prep time which can be used at any point during the debate. When one side asks to use their prep time, the opposing side may also use the time.

AFFIRMATIVE	3 minutes	Opening Statement
NEGATIVE	3 minutes	Opening Statement
AFFIRMATIVE	3 minutes	Rebuttal
NEGATIVE	3 minutes	Rebuttal
CROSSFIRE	1.5 minutes	*Pose questions to each side*
MODERATOR	3 minutes	*Pose questions to each side*
AFFIRMATIVE	3 minutes	Closing
NEGATIVE	3 minutes	Closing
TOTAL DEBATE TIME	24 minutes	
FEEDBACK & COMMENTS	4 minutes	
PREP TIME	2 minutes	

^{*}Like a presidential debate, the moderator will at this point have an opportunity to pose a question to each debater. In general, this should be to clarify or help the competitor expand on a point from earlier.

- 2. Timing: Timekeepers are optional but not required. Debaters may time for themselves and for their opponent.
- 3. Plans/Counterplans: Similar to Public Forum Debate, a plan or counterplan is a formalized, comprehensive proposal for implementation. Neither the pro nor the con side is permitted to offer a plan or counterplan.
- 4. Closing: No new arguments may be introduced in the Closing; however, debaters may include new evidence to support prior arguments.

PERSUASIVE SPEECH EVALUATION

Name:		 	
		= adequate, $\sqrt{-}$ = flawed, $-$ = pories are mutually dependent	poor/missing Note: The percentages here
importance ar main points in the structure of and the subpo	nd relevance n the introduction of the speech and points adhered to	The speaker clearly and ef on and reviewed them in the c d made it easy to follow with the principles of coordination	ely introduced the topic and explained its fectively previewed the argument and conclusion The speaker highlighted artful transitions The main points n, subordination, and discreteness suade an oppositional audience
spoke at a pac and gestured i	ce that contribut in a natural way ate projection fo	ed to the meaning and rhythr that contributed to speech	d engaged the audience The speaker n of the speech The speaker moved The speaker spoke confidently and the delivery contributed to the speaker's
pressing conc audience coul persuade an o materials that supporting ma persuasivenes	erns of the opport of the moved, appositional audit would be judged aterial effectively s of the argument.	osition The speaker app _ The speaker effectively use ence The speaker effect d as credible by an opposition y and appropriately The	responded to the most relevant and pealed effectively to those areas where the ed a variety of proofs designed to ctively used a variety of supporting nal audience The speaker cited a speaker used language that increased the nguage that highlighted shared values and
			l public issue The speaker's constraints of the assignment
Additional Co	omments:		
Time:	3-5 min	Time Penalty (if any):	Grade for Speech:

7. COACHES

Although we encourage students to have coaches, it is NOT a requirement.

The Coach's role is to:

- Help them register for the individual competitions
- Prepare, support, and advise them before and after the competitions

Coaches will not be allowed to be a part of the Zoom meetings and will only be able to follow along via the Facebook live stream.

8. PLAYERS' ATTIRE AND BACKGROUND

All individual participants who participate in the Debate Bowl shall keep in mind that they represent their school and/or themselves at all times, and be conscious of how they present themselves to other Debate Bowl participants and the general public since the events will be live streamed. As such, all Finals participants shall wear appropriate apparel during the final event. At a minimum, their shirts shall include the school/program name OR be a solid color without any distracting prints or information on the shirt.

Each individual's background should be a solid colored (any color) wall with the camera directed towards the person and the solid color wall in the background.

Before the live stream of each debate starts, the Youth Programs office and/or CDDA reserves the right to request that an individual change to appropriate attire.

9. ACCESSIBILITY ACCOMMODATIONS/INTERPRETERS

Advance notification of all accessibility accommodations is required at the time of registration to allow appropriate accommodations to be made. We cannot accommodate last-minute requests and will only accept requests that are made at least two weeks prior to the competition that the participant plans to participate in.

Interpreters: Students may request interpreters. Although we encourage students to debate in American Sign Language (ASL), it is **NOT** required.

Vision and Perception: A player may request accommodations for a vision or perceptual impairment; for example, the need for a font style, size, or color change, or a background color or intensity change. If samples of our questions or Powerpoints are needed to determine if a vision-related accommodation request is needed, please contact us at youthprograms@gallaudet.edu.

All other situations requiring special accommodations should be brought to the attention of the Youth Programs office at least one week prior to the competition in which the participant plans to enter. We cannot guarantee that last-minute requests will be accommodated.

10. RULES DURING COMPETITION

For the qualifyings:

- a. We ask that each player use one (1) electronic device to record themselves. We will also allow one other additional device (smartphone, tablet, or another tablet) in order to have notes. We reserve the right to verify that all other devices have been removed.
- b. There should be no other person present in the room at the time of the video recording.
- d. The time limit for the qualifying video is three to five minutes.
- e. All entries must be submitted through video format via a *YouTube link* and will be included when submitting a registration form.
- f. If filming using a *phone*, videos must be in landscape mode, not in portrait mode. **See Appendix B for a visual.**
- h. Judges must be able to see the signer from the torso (hip level) up to a few inches above the head.
- i. Special effects and any kinds of editing are not allowed. The video must be non-stop from start to finish.

All entries must be submitted through video format via a YouTube link. See Appendix A on how to create a YouTube link.

For the **semifinals** and **finals** stages:

- a. We ask that each player use one (1) computer or laptop to connect with Zoom. For this stage, there is no need for an additional device. We reserve the right to verify that all other devices have been removed.
- b. There should be no other person present in the room at the time of the Finals stage.
- c. All parts of the debate will be presented through ASL or verbally in English. There will be varying time limits for each stage of the debate as shown earlier.

d. Players must finish before the timer runs out.

11. DEBATE BOWL EVENTS AND QUESTIONS

The following are the topics for the qualifying presentation and Semifinals debate for the Debate Bowl competition. The topic for the Championship rounds will be announced at <u>a later</u> date.

For middle school students: Resolved: Live animal exhibits should be banned.

For high school students: Resolved: School shutdowns in response to the COVID-19 pandemic were justified.

12. COMPETITION STANDINGS

After each round, we will announce who advances. The winner of the championship match will be the first place winner, the loser of the championship match will be the second place finisher.

13. SPORTSMANSHIP AND CONDUCT

Appropriate sportsmanship, decorum, and professional behavior is expected from all individuals participating in the Debate Bowl. Suspected cases of plagiarism will be investigated, and if it is determined that plagiarism has occurred, consequences may include expulsion from the competition and/or disqualification from participation in future years, depending on the discretion of Youth Programs administration.

14. COMMUNICATION DEVICES

Communication devices may not be used in the Zoom call at any time by the players. This includes smartphones, smartwatches, tablets, notebook computers, or any other device. Their use may jeopardize the fairness and integrity of the Debate Bowl competition. Players should leave any additional devices in a different room before the start of each event. Earbuds or headphones connecting a player to a computer in order to hear the ASL to voice interpreter (if applicable) will be allowed.

15. AWARDS

We will recognize the top four finishers in both age groups.

For high school students, the Amazon gift card prizes for each event will be: 1st place-\$150
2nd place-\$100

Top 4 finisher- \$50

For middle school students, the Amazon gift card prizes for each event will be: 1st place-\$150
2nd place-\$100
Top 4 finisher-\$50

16. INFRACTIONS AND CONSEQUENCES

If the Youth Programs office finds out after the competition that a player has violated the Participation Contract during the competition period, it reserves the right to suspend the player from the following year's competition if the violation is deemed serious enough.

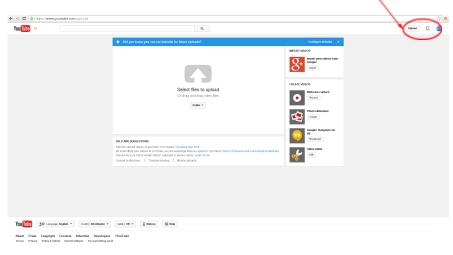
CHANGES TO THE RULES AND GUIDELINES

These Rules and Guidelines are subject to change by Youth Programs and Center for Democracy in Deaf America staff as necessary to maintain a fair and enjoyable competition. In-season changes will be kept to an absolute minimum.

Appendix A:

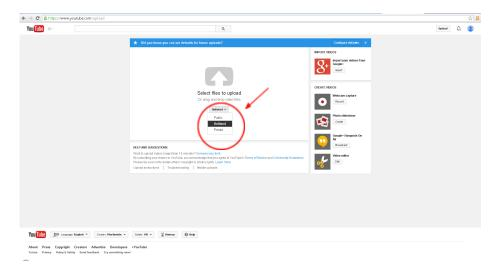
Steps to create YouTube link for your ASL submission(s): Step One:

Go to www.youtube.com and click on "Upload" button to upload your video.




Step Two:

Change the listing from "Public" to "Unlisted".



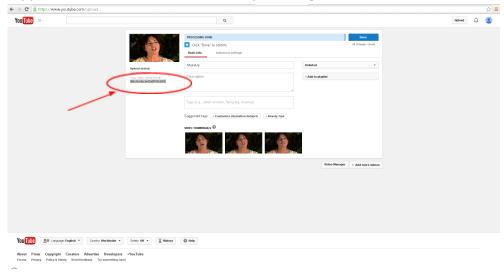
Step Three:

Click on the arrow icon to upload your video, then wait until youtube.com notify you that your video has been successfully uploaded.



Step Four:

Copy the link as shown while the video is processing, and send the link to us.



Appendix B:







